PREMIER SOFTWARE FOR THE GRAIN INDUSTRY

AgVantage® Grain Software is known as the premier software for grain elevators nationwide. It provides outstanding capabilities to handle patron's Grain Purchases, Sales, and Settlements. It produces a Grain Position as well as many other management Grain reports.

eAGVANTAGE

✓ EDGE

¥ Grain Customer Information

Load #

5100703

5100704

5101300

Crop

Corn

- Grain management reports/screens may be accessed by your staff anywhere with secure internet access on their PCs, laptops, phones, etc...
- Drill down capabilities

EFFICIENT GRAIN SCALE OPERATION

- Grain Settlements and Grain Contracts may be emailed, along with an electronic signature.
- AgVantagePC Grain Scale Grain works closely with the AgVantage Accounts Receivable.

The **AgVantage Grain Edge** product is quickly evolving into an amazing addition that brings a wide assortment of information to one screen!

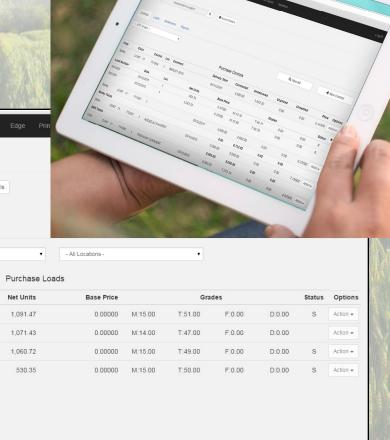
- All Crops

Date

10/13/2015

10/13/2015

10/13/2015



EDGE

FEATURES & BENEFITS

- Contract Types: Fixed Price, Basis, Futures/Cash, Minimum Price, Delayed Price, and Target Price
- Extensive emailing capabilities
- Create customer split groups for landlords and tenants
- Use Auto Apply Load feature to speed scale ticket entry
- Track loads delivered by Farm Number
- Average Grades for loads in high and low groups
- Ability to sort purchase contract reports by customer and crop
- Process Multiple Load Entry using Lot Numbers
- Automatically updates "live" position for Grain Merchandising
- Utilize AgVantagePC Grain Scale and eAgVantage Grain for even greater efficiency





Grain Contracts—Electronic Signature Option

The detail from each contract is only one touch away, always at the tips of your fingers, allowing you to provide this information immediately to your customer. The grower can also obtain this information from your website.

> \gVantage° Software

Fixed Price Purchase Contract

AGV SOFTMARE.V7 1-2 2000 MAIN ST. Loc 2 BYRON MN 50002 Phone: 507-282-6353 Fax: 507-288-7525

Contract No: 11044 Contract Date: 8/28/12

Account No: 6012003

Wyatt Atollefson 555 5th Ave NE dawntim@live.com Whalen MN 55555-1019

We hereby confirm purchase from you:

QUANTITY	COMMODITY	PRICE	
1,000.00 Bushels	US #2 Yellow Corn	F1xed:	\$ 5.00000/Bu.
DELIVERY INFORMATION:		-	
Delivery Period: From 9/01/12 to 9/30/12			

Sept 2012 Delivered

Title Pass Date: Payment Date: Defer Date:

All deliveries will be applied to contract on a first in basis. Deliveries in excess of contract will be priced at quoted cash price for delivery point at time of delivery.

Settlement in the event of non-delivery shall be the difference between the above contract price and the company's posted board price at the close of business on the expiration date of contract.

The price here specified will be subject to the schedule of discounts at point of delivery. (Schedule of discounts in general use in buyers trade area.)

It is understood by both parties that crop failure for whatever reason does not constitute grounds for non-delivery. Seller guarantees to buyer that at time of delivery the commodity will be of good merchantable quality and will meet current federal Food and Drug Administration standards.

Buyer reserves the right to reject any shipment that is below contract grade.

The parties agree that this contract shall be bound by the National Grain and Feed Association Trade Rules, as amended. Copies of the NGFA* Trade Rules are available from the National Grain and Feed Association, 1250 Eye Street NW, Suite 1003, Washington D.C. 2000S; Phone: 202-299-0873; http://www.ngfa.org

The parties agree that the terms of this agreement cannot be altered or amended without written consent of both the Buyer and Seller.

Saller.

The rights and duties set forth by this contract may not be assigned to third parties without the express written consent of Buyer and Seller. However, this assignment prohibition does not apply to any transfer to an entity formed by Buyer and Seller such as a partnership, corporation, LLC or LLP.

THE ABOVE COVERS OUR UNDERSTANDING OF THIS TRANSACTION. FAILURE TO ADVISE US IMMEDIATELY ON RECEIPT OF THIS CONFIRMATION WILL BE UNDERSTOOD BY US AS YOUR ACCEPTANCE OF THE ABOVE TERMS AND CONDITIONS. THIS IS NOT A STORAGE CONTRACT. THE GRAIN DEALER(BUYER) BECOMES THE OWNER OF ANY GRAIN HIGH THE PRODUCER(SELLER) DELIVERS TO THE GRAIN DEALER UNDER THIS CONTRACT. THE PRODUCER RELINQUISHES OWNERSHIP AND CONTROL OF THE GRAIN AND BECOMES AN UNSECURED CREDITOR PENDING PAYMENT.

Thank You for your business!

Marie Olsan 8/28/12

** Please sign and return original

Email Grain Contracts with Signature Approval

FEATURES & BENEFITS

- Quick and user friendly solution
- View any AgVantage Report with Adobe!

Fixed Price Purchase Contract

AgVantage Grain Company 300 South Water Street Suite 10010 Suite 10010 Rochester MN 55904-1008 Phone: 877-555-1212 Fax: 507-288-7525

Jan 2016

712398

Contract No:

Contract Date: 12/02/15

Account No: 4182006

> Abrahamson Garrett Farms 555 5th Street NW Whalen MN 55555-5555

We hereby confirm purchase from you-

QUANTITY	COMMODITY	PRICE		
1,100.00 BUSHELS	U.S. No.2 YELLOW CORN	F1xed:	\$ 4.25000/BU.	
DELIVERY INFORMATION: Delivery Period: From 1/01/16 to 1/31/16 Delivery Terms: Delivered - Elevator Delv		1		

Weights To Govern: Grades To Govern:

All deliveries will be applied to contract on a first in basis. Deliveries in excess of contract will be priced at quoted cash price for delivery point at time of delivery.

Settlement in the event of non-delivery shall be the difference between the above contract price and the company's posted board price at the close of business on the expiration date of contract.

The price here specified will be subject to the schedule of discounts at point of delivery. (Schedule of discounts in general use

in buyers trade area.)

It is understood by both parties that crop failure for whatever reason does not constitute grounds for non-delivery.

Seller guarantees to buyer that at time of delivery the commodity will be of good merchantable quality and will meet current Federal Food and Drug Administration standards.

Buyer reserves the right to reject any shipment that is below contract grade.

The parties agree that this contract shall be bound by the National Grain and Feed Association Trade Rules, as amended. Copies of the NGFA Trade Rules are available from the National Grain and Feed Association, 1250 Eye Street NW, Suite 1003, Washington D.C.

20005; Phone: 202-289-0873; http://www.ngfa.org
The parties agree that the terms of this agreement cannot be altered or amended without written consent of both the Buyer and

The rights and duties set forth by this contract may not be assigned to third parties without the express written consent of Buyer and Seller. However, this assignment prohibition does not apply to any transfer to an entity formed by Buyer and Seller such as a

PARTMER'SHIP, COPPORATION, LLC OF LLP.

THE ABOVE COVERS OUR UNDERSTANDING OF THIS TRANSACTION. FAILURE TO ADVISE US IMMEDIATELY ON RECEIPT OF THIS CONFIRMATION WILL BE UNDERSTOOD BY US AS YOUR ACCEPTANCE OF THE ABOVE TERMS AND CONDITIONS. THIS IS NOT A STORAGE CONTRACT. THE GRAIN DEALER(BUYER)
BECOMES THE OWNER OF ANY GRAIN WHICH THE PRODUCER(SELLER) DELIVERS TO THE GRAIN DEALER UNDER THIS CONTRACT. THE PRODUCER RELINQUISHES OWNERSHIP AND CONTROL OF THE GRAIN AND BECOMES AN UNSECURED CREDITOR PENDING PAYMENT.

Thank You for your business!

Marie Olson 12/02/15

** Please sign and return original

Email Grain Settlements

FEATURES & BENEFITS

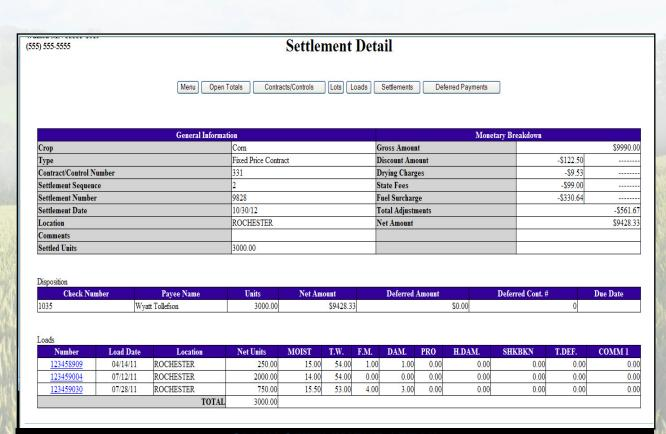
 The Email Grain Settlements feature is included with the standard grain software package from AgVantage at no additional charge

**** SETTLEMENT ***** ***** SETTLEMENT ***** AgVantage Grain Company 300 South Water Street Run Date 12/02/15 Time 10:49:03 Suite 10010 Settlement Date: 12/02/15 Rochester NN 55904-1008 Settlement Seq: Phone: 877-555-1212 Settlement No.: 1934 Fax: 507-288-7525 Comment 1: Connent 2: Control Date: 7/17/14 Message: Dec 2014 Customer No.: 4182006 Crop: Corn Class: Basis Contract Control No.: 711829 Abrahamson Garrett Farms 555 5th Street NW Whalen MN 55555-5555 Priced 7/17/14 2958.00 BU. @ \$ 4.0000 ******** Load ******* ********** BUSHELS ******************* Gross Total Net Drying Current Net Number Date Loc Gross Shrink Dock Net Price Disc. Price Charge Stg Chgs Amount MT MOIST T.W. F.M. DAM. PRO. H.DAM. DOCK SBN BUGS CCL INFS MUSTY CD \$ 1000.00 4.0000 .0100- 3.9900 40.57-3949.43 71714* 7/17/14 1 1014.20 14.20 111 16.00 53.00 .0400- .0100-BUSHELS ****** Gross Net Drying Current Gross Shrink Dock Net Price Amount Price Charge Stg Chgs 1014.20 14.20 1000.00 4.0000 3.9900 40.57-MOIST T.W. F.M. DAM. PRO. H.DAM. DOCK SEN BUGS CCL INFS MUSTY Averages 16.00 53.00 * = Split Load Unsettled BU. 1958.00 Settled BU. 1000.00 Gross Amount 4000.00 Prem./Disc./Deductions Drying Charges 40.57-Indemnity Fee 8.00-Checkoff Fee 5.00-Net Amount Pymt Type / No. BUSHELS Net Amt Deferred Amt. Def.Cont# Due Date Payee 3936.43 CHECK NO 1349 Abrahamson Garrett Farms 1000.00

GRAIN SETTLEMENTS

FEATURES & BENEFITS:

- Immediate or Batch
- Defer Payments Pay out Premiums or Accrue Interest
- Multiple Checks for One Contract
- Single Check for Several Contracts
- Lien holders Printed on Checks
- Settlement Deductions to Pay on Account
- Settle Part of an Advance
- ACH capabilities
- May select by individual loads or lots



GRAIN SETTLEMENT DETAIL

Grain Settlements

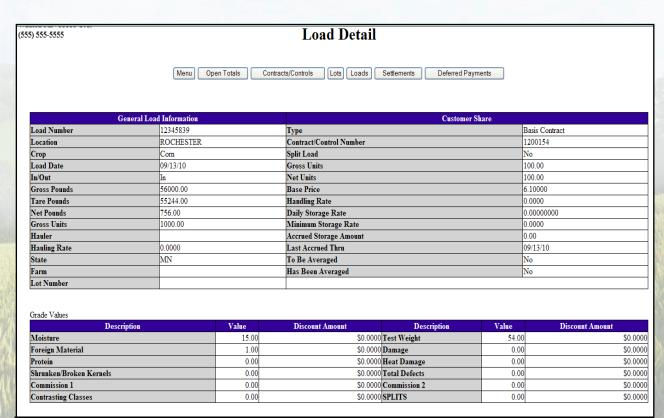
AgVantage Grain Settlements can be viewed in portrait or landscape mode, determined by the customer's preference. The detail from each settlement can be viewed via your website at anytime. This information is available to your customer immediately as it is entered into the system.

**** SETTLEMENT *****	AGVANTAGE SOF					TLEMEN	
	107 WOOD LAKE					2/12 Time	
	ROCHESTER MN					te: 10/30/1	
	Phone: 507-28				ement Se	700000	-
	Fax: 507-28	8-7525		Settle	ement No	.: 982	8
				Conne	nt l:		
				Comme	nt 2:		
				Contro	ol Date:	4/05/11	
				Messa	ge: 20	11	
Customer No.: 6012003 Crop: Corn C	lass: Fixed Price	Contract	Cont	rol No.:	331		

Wyatt Tollefson 555 5th Ave NE							
dawntim@live.com							
Whalen MN 55555-1019							
Mugrau ww 33332-1018							
riced 4/05/11 5000.00 Bu. 8 S	3 3300						
******* Load ******* *********** Bu							Net
Number Date Loc Gross Shrin		Net Price	Disc.	Price	Charge	Stg Chgs	Amount
MT MOIST T.W. F.M. DAM.						CD 5	
3458909* 4/14/11 1 250.00		0.00 3.3300	.1000-	3.2300			807.50
115 15.00 54.00 1.00 1.00					C	OF .1000	-
3459004 7/12/11 1 2000.00	200	0.00 3.3300		3.3300			6660.00
115 14.00 54.00							
23459030* 7/28/11 1 762.78 5.	15 7.63 75	0.00 3.3300	.1300-	3.2000	9.53		2390.47
115 15.50 53.00 4.00 3.00						OF .1000	
.012010020-							
						••••••	********
	shels *******	***** Gross		Net	Drying	Current	Net
******* Bu	House the same of	10		Price	Charge	Stg Chgs	Amount
Gross Shrin	k Dook 1	Net Price					2000
Gross Shrin						2	
Gross Shrin	k Dock 1 15 7.63 300	0.00 3.3300				-	
Gross Shrin Stals 3012.78 5. MOIST T.W. F.M. DAM.	k Dock : 15 7.63 300 PRO H.DAM. D	0.00 3.3300				-	
Gross Shrin tals 3012.78 5. MOIST T.W. F.M. DAM. rerages 14.46 53.75 3.26 2.51	k Dock 11 15 7.63 300 PRO H.DAM. D	0.00 3.3300 OCK		3.2888	9.53		9857.97
Gross Shrin tals 3012.78 5. MOIST T.W. F.M. DAM. rerages 14.46 53.75 3.26 2.51	k Dock 11 15 7.63 300 PRO H.DAM. D	0.00 3.3300 OCK		3.2888	9.53		9857.97
Gross Shrin 3012.78 5. MOIST T.W. F.M. DAM. Ferages 14.46 53.75 3.26 2.51	k Dock 11 15 7.63 300 PRO H.DAM. D	0.00 3.3300 OCK		3.2888	9.53		9857.97
Gross Shrin 3012.78 5. MOIST T.W. F.M. DAW. Frages 14.46 53.75 3.26 2.51 - Split Load (iscellaneous Codes:	k Dock 11 15 7.63 300 PRO H.DAM. D	0.00 3.3300 OCK		3.2888	9.53		9857.97
Gross Shrin 3012.78 5. MOIST T.W. F.M. DAM. erages 14.46 53.75 3.26 2.51 = Split Load (iscellaneous Codes: tode Type Description COF Per Bu. COFO	k Deck : 15 7.63 300 PRO H.DAM. D	0.00 3.3300 OCK		3.2888	9.53		9857.97
Gross Shrin 3012.78 5. MOIST T.W. F.M. DAM. erages	k Deck : 15 7.63 300 PRO H.DAM. D	0.00 3.3300		3.2888	9.53		9857.97
Gross Shrin 3012.78 5. MOIST T.W. F.M. DAM. erages 14.46 53.75 3.26 2.51 Split Load (isocilaneous Codes: tode Type Description COF Per Bu. COFO	k Deck : 15 7.63 300 PRO H.DAM. D	0.00 3.3300 OCK	Bu.	3.2888	9.53	Amount	9857.97
Gross Shrin 3012.78 5. MOIST T.W. F.M. DAM. erages 14.46 53.75 3.26 2.51 = Split Load (iscellaneous Codes: tode Type Description COF Per Bu. COFO	k Deck : 15 7.63 300 PRO H.DAM. D	0.00 3.3300 OCK	Bu	3.2888 3000.00 Darge	9.53 Gross Fuel Su	Amount	9857.97 9,990.00 150.64
Gross Shrin 3012.78 5. MOIST T.W. F.M. DAM. erages 14.46 53.75 3.26 2.51 = Split Load (iscellaneous Codes: tode Type Description COF Per Bu. COFO	k Deck : 15 7.63 300 PRO H.DAM. D	0.00 3.3300 OCK	Bu. 	3.2888 3.000.00 3.000.00 3.000.00 3.000.00	9.53 Gross Fuel Su Fuel Su	Amount rcharge rcharge	9857.97 9,990.00 150.64 180.00
Gross Shrin 3012.78 5. MOIST T.W. F.M. DAM. Ferages 14.46 53.75 3.26 2.51 * = Split Load **Ciscellaneous Codes: Code Type Description COF Per Bu. COFO	k Deck : 15 7.63 300 PRO H.DAM. D	0.00 3.3300 OCK	Bu. 	3.2888 3.000.00 3.000.00 3.000.00 3.000.00	9.53 Gross Fuel Su Fuel Su isc./Ded	Amount roharge roharge uctions	9857.97 9,990.00 150.64 180.00 122.50
Gross Shrin 3012.78 5. MOIST T.W. F.M. DAM. Ferages 14.46 53.75 3.26 2.51 * = Split Load **Ciscellaneous Codes: Code Type Description COF Per Bu. COFO	k Deck : 15 7.63 300 PRO H.DAM. D	0.00 3.3300 OCK	Bu. 	3.2888 3.000.00 3.000.00 3.000.00 3.000.00	9.53 Gross Fuel Su Fuel Su isc./Ded	Amount rcharge rcharge uctions Charges	9,990.00 150.64- 180.00 122.50 9.53-
Gross Shrin 3012.78 5. MOIST T.W. F.M. DAM. erages 14.46 53.75 3.26 2.51 = Split Load (iscellaneous Codes: tode Type Description COF Per Bu. COFO	k Deck : 15 7.63 300 PRO H.DAM. D	0.00 3.3300 OCK	Bu. 	3.2888 3.000.00 3.000.00 3.000.00 3.000.00	Gross Fuel Su Fuel Su Fuel Su Fuel Su Judenn	Amount rcharge rcharge uctions Charges ity Fee	9857.97 9,990.00 150.64 180.00 122.50 9.53 69.00
Gross Shrin 3012.78 5. MOIST T.W. F.M. DAM. Ferages 14.46 53.75 3.26 2.51 * = Split Load **Ciscellaneous Codes: Code Type Description COF Per Bu. COFO	k Deck : 15 7.63 300 PRO H.DAM. D	0.00 3.3300 OCK	Bu. 	3.2888 3.000.00 3.000.00 3.000.00 3.000.00	9.53 Gross Fuel Su Fuel Su isc./Ded Drying Indemn Check	Amount roharge roharge uctions Charges ity Fee	9857.97 9,990.00 150.64 180.00 122.50 9.53 69.00 30.00
Gross Shrin 3012.78 5. MOIST T.W. F.M. DAW. Ferages 14.46 53.75 3.26 2.51 F = Split Load Siscellaneous Codes: Lode Type Description COOF Per Bu. COFO	k Deck :	0.00 3.3300 OCK Settled S/ Bu S/ Bu	Bu. 050	3.2888 3000.00 9arge Truck Prem./D	Gross Fuel Su Fuel Su isc./Ded Drying Indean Check Net	Amount rcharge rcharge uctions Charges ity Fee off Fee	9857.97 9,990.00 150.64 190.00 122.50 9.53 69.00 30.00
Gross Shrin 3012.78 5. MOIST T.W. F.M. DAM. Ferages 14.46 53.75 3.26 2.51 * = Split Load **Ciscellaneous Codes: Code Type Description COF Per Bu. COFO	k Deck :	O.OO 3.3300 OCK Settled S/ Bu S/ Bu	Bu050	3.2888 3000.00 9arge Truck Prem./D	Gross Fuel Su Fuel Su isc./Ded Drying Indean Check Net	Amount rcharge rcharge uctions Charges ity Fee off Fee	9857.97 9,990.00 150.64 180.00 122.50 9.53 69.00 30.00

Grain Load Detail

You can much needed detail on each load by drilling down into the load from the settlement or from the contract. Each load can be split between grower, landlord, etc. automatically within the system.



GRAIN LOAD DETAIL

Grain Sales

Some of the features of the AgVantage® Grain Sales software are:

- Report of In-Transit Sales Shipments Barge, Truck or Rail
- Invoice Sales as Cash or Charge Transactions
- Apply Payments from Draft Accounts or Sales Advance Checks
- Apply Shipments to Unpriced Sales Contracts

Grain Management

The following are some of the features of the AgVantage® Grain Management software, including the Grain Long/Short Information, and the Daily Position. Both can be viewed on your display or on a printer.

- Immediate Update from Purchases and Sales
- Option-View or Print DPR and Long/Short
- Summarize Different Crop Varieties Into One Crop Position
- DPR by Location Groups
- Record Futures and Options from Board of Trade Transactions

Grain Marketing

The following is the AgVantage® Grain Market Position on the Screen allowing for:

- On-Screen Report by Crop
- Display Net Cash & Basis Position for Multiple Delivery Periods
- User Defined Basis Dates may be used to create columns for specific Delivery Months

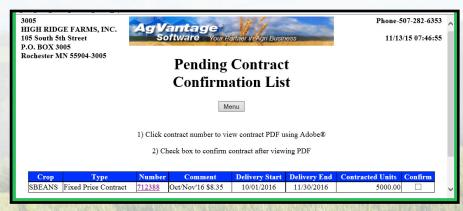
eAgVantage™ - Grain Department

GRAIN INFORMATION

- Open Load, Contract, Settlement, Deferred, Load & Lot
- Select by all crops and types or just one
- Handling, Hauling, Storage, Drying
- Check number and amount
- Loads/Lots applied to the Settlement

GRAIN CONTRACTS—Electronic Signature Option

- You email the Contract to your Grower
- Grower logs in to your web-site to accept Contract terms no postage required!





Grain Customer Lookup - Contract/Control List

eAgVantage™ - Grain Department

MANAGEMENT TOOLS

FEATURES—INTERNAL ACCESS BY EMPLOYEES

- Management Tools—view corporate information via your Website
- View Sales by Department, by Item, by Salesperson, by Customer, and by Manufacturer
- Drill Down Within All Reports
 - *Management Tools program is required for all employees' access to eAgVantage programs

eAgVantage Management Tools via your Website

Date Range - Start MAY - 2014 - End MAY - 2014 - Refresh

Sort By:

Department
Sales
Margin
Quantity
Drill To:
Items
Fine Line Code
Customer
Include unmerged transactions

Department	Sales	Cost of Sales	Margin	Margin %	Quantity		
AGRONOMY	459,584.59	0.00	459,584.59	100.0%	1,001.0000		
C-STORE	5,068.57	3,808.00	1,260.57	24.9%	929.0000		
CASH DISCOUNT	-238.51	0.00	-238.51	100.0%	0.0000		
CHEMICALS	4,786.08	2,153.75	2,632.33	55.0%	339.0000		
FERTILIZER	643.16	475.00	168.16	26.1%	1.0000		
PETRO	293.01	228,12	64.89	22,1%	6,0000		
PROPANE	929.00	477.05	451.95	48,6%	450,0000		
SALES TAX	\$16.44	0.00	816.44	100,0%	1,0000		
SEED CORN/BEANS	46,062.70	41,372.50	4,690.20	10.2%	311,0000		
SEED WHEAT/ALFALFA	20,500.00	15,000.00	5,500.00	26.8%	100,0000		
SMALL SEEDS	500,020.00	0.00	500,020.00	100.0%	100,004.0000		
REPORT TOTAL	1,038,465.04	63,514.42	974,950.62	93.9%	103,142.0000		
** END OF REPORT **							

Management Tools

eAgVantage™ - Grain Department

GRAIN SALES

- Open Totals, Contracts, Shipments, Advances, Sales by Customer
- Includes Open, In Transit, Net Open and Unsettled Bushels
- Drill down on Crop, Customer, Contracts & Settlements

GRAIN MARKET POSITION ON THE WEB

- Full screen display for merchandisers
- Tracks grain you have purchased throughout the day
- Cash Position

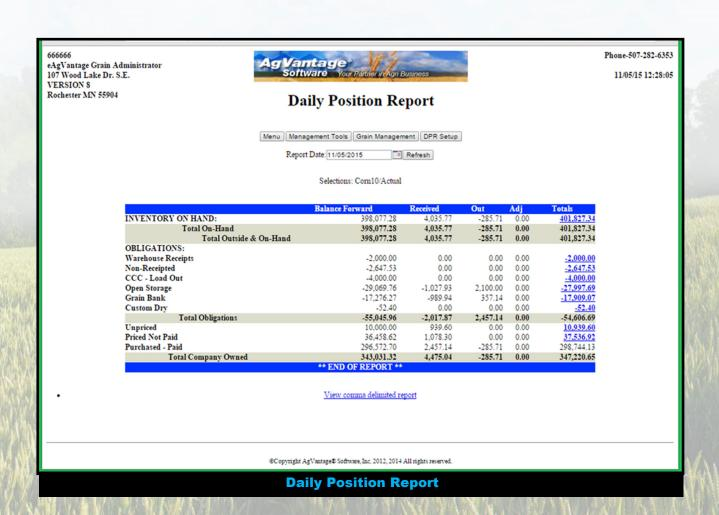
New! Use eAgVantage to Manage your Grain position 'LIVE' on-screen

- 1. Daily Position Inventory Report (DPR)
- 2. Cash Position Report—Net Change
- 3. Long/Short Position—Old Crop & New Crop
- 4. Market Position Report DPR plus LONG/SHORT plus BASIS POSITION

eAgVantage Grain—Daily Position Report (DPR)

FEATURES & BENEFITS

- Inventory Obligations Company Owned
- View Inventory On Hand Totals by location Received/Out/Adjustment subtotals
- Drill three levels into Obligations & Company Owned: Customer Contract Loads
- Display Actual or Position Crops combine varieties of like commodities
- Select All locations single locations DPR Group of locations
- Export on-screen data into comma delimited file



eAgVantage Grain - Cash Position Report

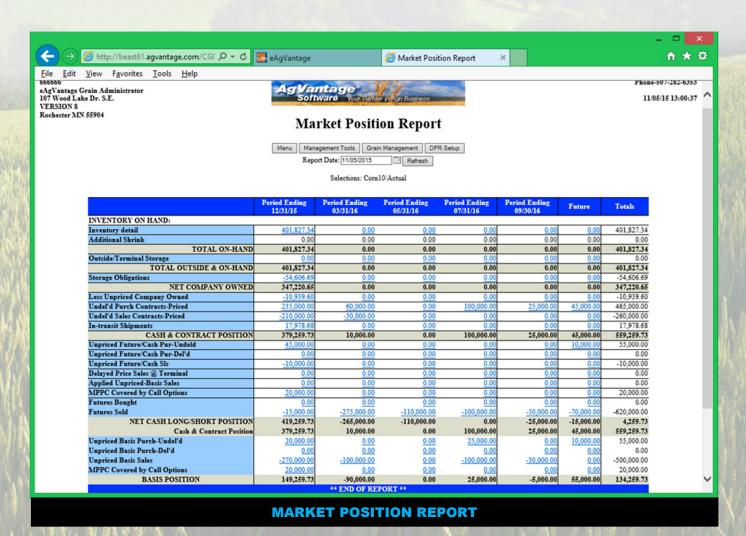
FEATURES & BENEFITS

- Changes to Cash Grain Position since last End of Day
- Drill into Delivery Months for Customer Contracts
- See Current Spot Purchases & Settlements from Customer Storage
- "Crop Watch" Alarm to indicate Bought/Sold quantity thresholds
- Auto-Refresh screen for net changes set your own interval

Grain Market Position On The Web

MARKET POSITION REPORT—DPR plus LONG/SHORT plus BASIS POSITION

- THREE REPORTS IN ONE
 CASH & CONTRACT POSITION FROM DPR plus NET CASH LONG/SHORT plus BASIS POSITION
- Drill into Contract balances within each delivery periods
- Display Actual or Position Crops combine varieties of like commodities
- Select All locations single locations DPR Group of locations
- Export on-screen data into comma delimited file
- Cash Position Report



eAgVantage Grain—Long/Short Position

FEATURES & BENEFITS

- Old Crop & New Crop columns
- Undelivered Purchase Contracts
 Priced & Unpriced Delivery Month Customer Contract Loads
- Undelivered Sales Contracts
 Priced & Unpriced Delivery Month Customer Contract
- Sales Shipments In-Transit
- Futures Bought & Sold
- Display Actual or Position Crops combine varieties of like commodities
- Select All locations single locations DPR Group of locations
- Export on-screen data into comma delimited file

